



Hazardous Location Electric Chain Hoists



Kito Crosby is the global leader of the lifting and securement industry it pioneered, and for which it continues to set the quality standard. With global engineering, manufacturing, distribution, and operations, the company provides a broad range of products and solutions for the most demanding applications. Kito Crosby's people, products, solutions, and services have innovated the lifting and securement industry for more than 250 years. Together we lift and secure the world today, for a safer, stronger, and more productive tomorrow. Our iconic brands include Kito, Crosby, Harrington, Gunnebo Industries, and Peerless.

The Harrington brand within the Kito Crosby global network is recognized as a market leader in the hoist and crane industry, with a wide variety of innovative lifting solutions for many industrial applications. The Harrington brand was born in 1867 when Edwin Harrington, a machinist and inventor, started a machine shop and hoist business in Philadelphia, PA. The company thrived as a result of his innovative ideas and continual improvements to the design and production of hoists.

Over the years, the Harrington brand has remained synonymous with top-quality products and exceptional service. We are proud to continue this tradition today, offering our customers products they can trust and the service they deserve.

















Table of Contents

RNER2 (CII/D2) Hazardous Location Electric Chain Hoists With Hook Suspension
Standard Specifications and Dimensions
RNER2M (CII/D2) Hazardous Location Electric Chain Hoists With Motorized Trolleys
Standard Specifications and Dimension
RNER2P/G (CII/D2) Hazardous Location Electric Chain Hoists With Push or Geared Trolleys
Standard Specifications and Dimensions
RNER2B (CI/D1 and CII/D1) and RNER2D (CI/D2) Hazardous Location Electric Chain Hoists With Hook Suspension
Standard Specifications and Dimensions
RNER2BM (CI/D1 and CII/D1) and RNER2DM (CI/D2) Hazardous Location Electric Chain Hoists With Motorized Trolleys
Standard Specifications and Dimensions
RNER2BG (CI/D1 and CII/D1) and RNER2DG (CI/D2) Hazardous Location Electric Chain Hoists With Geared Trolleys
Standard Specifications and Dimensions
Options and Technical Data
Product Code
Hazardous Location Information
Complete Product Offering18
Warranty19



RNER2 (CII/D2) Hazardous Location Electric Chain Hoists



Our RNER2 Series three phase hazardous location electric chain hoists are designed for use in Class II Division 2 locations where fire or explosion hazards may exist due to combustible dust.

Hazardous Specifications (Hazloc)

Hazardous area*
Class II / Division 2

Protected Dust Group* F (Coal) G (Grain) **Temperature Class** T4 (135°C)

RNER2020L

Features and Benefits

UL® Listed**Certified and listed to applicable UL standards.

Long Life Friction ClutchProtects hoist from damage and prevents overwinding.

"The Guardian": Smart Brake Technology A current driven electromagnetic brake does not release unless the motor is energized. 10 year hoist

brake warranty.

Upper/Lower Limit SwitchOverwinding/overlifting device
- Standard

Corrosion Resistant Load Chain

Nickel-plated, Grade 80, DIN chain for superb durability and strength.

High Air Flow

Cooler motor and brake attributed to an engineered motor fin, fan blade and fan cover design.

Standard Hoist Specifications

Capacity Range

1 Ton - 5 Ton

Voltages

208-230V-3-60 440-460V-3-60

Control

Single Speed Contactor

Control Voltage

AC110V

Duty Cycle

Hoist - 60 Min. Trolley - 30 Min.

Classification

ASME H4 ISO M5 or M4 FEM 2m or 1Am

Ratings

Hoist – IP55 Pendant – IP65 Standard Lift

10' (longer lifts available)

Standard Power Supply Length

15' (longer lengths available)

Power Supply and Control

Direct wired

Mounting

Hook, lug or trolley

Chain Containers

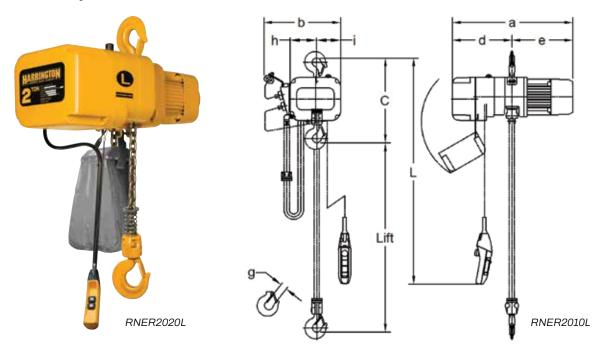
Optional

Canvas, plastic or steel

^{*} Refer to page 16 for Class, Division, and Group details.

^{**} Refer to page 14 for all Hazardous Location Conformance information.

RNER2 (CII/D2) Hazardous Location Electric Chain Hoists with Hook Suspension



SINGLE SPEED — SPECIFICATIONS

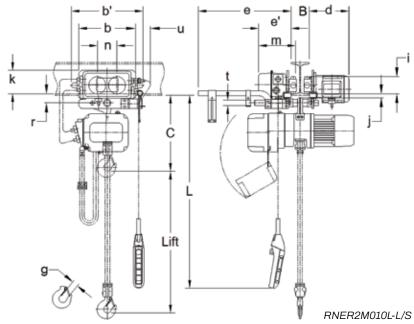
					Liftin	g Motor 3 Phase	60 Hz	Load Chain		
		Standard	Pendant Drop	Lifting			Current ips)	Diameter (mm)		Weight for Additional One Foot
Cap. (Tons)	Product Code	Lift (ft)	L (ft)	Speed (ft/min)	Output (Hp)	@208-230V	@460V	Chain Fall Lines	Net Weight (lbs)	of Lift (lbs)
1	RNER2010L			14	1.2	4.8	2.5	7.7 x 1	104	0.89
1	RNER2010S			28	2.4	8.6	4.2	7.7 x 1	119	0.89
1 1/2	RNER2015S		8.2	18	2.4	8.6	4.2	10.2 x 1	159	1.6
2	RNER2020L	10		14	2.4	8.6	4.2	10.2 x 1	161	1.6
2	RNER2020S	10		28				10.2 x 1	201	1.6
2 1/2	RNER2025S			22	, ,	10.4	7.0	11.2 x 1	227	1.9
3	RNER2030C			17	4.7	16.4	7.9	10.2 x 2	234	3.2
5	RNER2050L		9.2	11				11.2 x 2	289	3.8

SINGLE	SPEED — D	IMENSIO	NS						
Cap. (Tons)	Product Code	Headroom C (in)	a (in)	b (in)	d (in)	e (in)	g (in)	h (in)	i (in)
1	RNER2010L	16.9	23.2	14.8	11.4	11.7	1.2	5.1	4.6
1	RNER2010S	16.9	23.5	14.8	11.4	12.1	1.2	5.1	4.6
11/2	RNER2015S	20.1	25.4	16.8	12.1	13.3	1.3	6.3	5.4
2	RNER2020L	22.6	25.4	16.8	12.1	13.3	1.5	6.3	5.4
2	RNER2020S	23.2	27.6	16.8	13.6	14.0	1.5	6.3	5.4
2 1/2	RNER2025S	24.6	28.9	17.5	13.2	15.7	1.5	6.8	5.6
3	RNER2030C	30.9	27.6	16.8	13.6	14.0	1.7	8.5	3.2
5	RNER2050L	33.5	28.9	17.5	13.2	15.7	1.9	9.1	3.3



RNER2 (CII/D2) Hazardous Location Electric Chain Hoists with Motorized Trolleys





SINGLE SPEED HOIST WITH SINGLE SPEED TROLLEY — SPECIFICATIONS

SINGLE SPEED HOIST WITH SINGLE SPEED TROLLEY — DIMENSIONS

11.0

19.8

20.8

							fting Mo Phase 60			ersing N Phase 60		Flang	e Width		Load Chain		
		Std.	Push Button Cord	Lifting	Traversing			Current nps)			Current nps)	Adjust	ability B in)	Minimum Allow. Radius	Diameter (mm) x	Net	Weight for Additional One Foot
Cap. (Tons)	Product Code	Lift (ft)	L (ft)	Speed (ft/min)		Output (Hp)	@208- 230V	@460V	Output (Hp)	@208- 230V	@460V	Standard	Optional	for Curve (in)	Chain Fall Lines	Weight (lbs)	of Lift (lbs)
1	RNER2M010L-L/S			14		1.2	4.8	2.5				2.28-5.00	5.01-6.02 OR	31.5*	7.7 x 1	170	0.89
1	RNER2M010S-L/S			28									6.03 – 12.00		7.7 x 1	185	0.89
11/2	RNER2M015S-L/S		8.2	18		2.4	8.6	4.2							10.2 x 1	243	1.6
2	RNER2M020L-L/S		8.2	14					0.54	3.2	1.6		6.03 – 7.02	31.5**	10.2 x 1	245	1.6
2	RNER2M020S-L/S	10		28	L = 40 S = 80							3.23-6.02	OR		10.2 x 1	284	1.6
2 1/2	RNER2M025S-L/S			22									7.03 – 12.00	39.4	11.2 x 1	333	1.9
3	RNER2M030C-L/S			17		4.7	16.4	7.9						39.4	10.2 x 2	340	3.2
5	RNER2M050L-L/S		9.2	11					1.0	5.1	2.5	3.94 – 7.01	7.02 – 7.60 OR 7.61 – 12.00	70.9	11.2 x 2	443	3.8

^{*}Flange widths smaller than 4 inches will have a minimum radius of 137.8 inches.

33.1

15.7

RNER2M050L-L/S

Cap. (Tons)	Product Code	Headroom C (in)	b (in)	b' (in)	d (in)	e (in)	e' (in)	g (in)	i (in)	j (in)	k (in)	m (in)	n (in)	r (in)	t (in)	u (in)
1	RNER2M010L-L/S	17.1	12.4	15.6	8.7	20.3	7.1	1.2	3.74	0.9	5.1	8.1	4.3	2.0	1.22	3.3
1	RNER2M010S-L/S	17.1	12.4	15.6	8.7	20.3	7.1	1.2	3.74	0.9	5.1	8.1	4.3	2.0	1.22	3.3
11/2	RNER2M015S-L/S	19.9	12.8	16.4	8.8	20.5	7.3	1.3	4.33	1.1	4.9	8.3	4.6	2.4	1.42	3.0
2	RNER2M020L-L/S	22.4	12.8	16.4	8.8	20.5	7.3	1.5	4.33	1.1	4.9	8.3	4.6	2.4	1.42	3.0
2	RNER2M020S-L/S	23.0	12.8	16.4	8.8	20.5	7.3	1.5	4.33	1.1	4.9	8.3	4.6	2.4	1.42	3.0
2 1/2	RNER2M025S-L/S	24.4	13.4	17.4	8.9	20.5	7.3	1.5	4.92	1.1	5.2	8.5	5.2	2.7	1.69	2.8
3	RNER2M030C-L/S	32.9	13.4	17.4	8.9	20.5	7.3	1.7	4.92	1.1	5.2	8.5	5.2	2.7	1.69	2.8

7.6

1.9

5.51

1.7

5.7

9.2

5.9

3.4

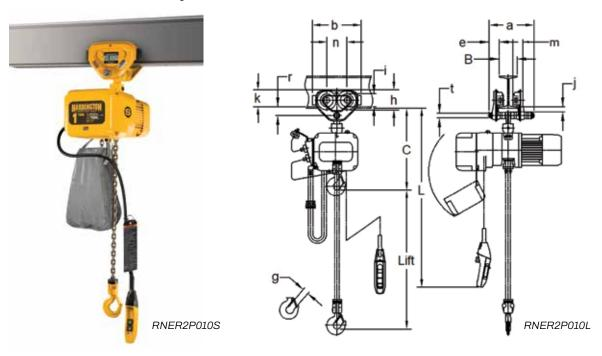
2.2

2.13

^{**}Flange widths smaller than 5 inches will have a minimum radius of 39.4 inches.

7

RNER2 (CII/D2) Hazardous Location Electric Chain Hoists with Push or Geared Trolleys



SINGLE SPEED HOIST WITH PUSH OR GEARED TROLLEY — SPECIFICATIONS

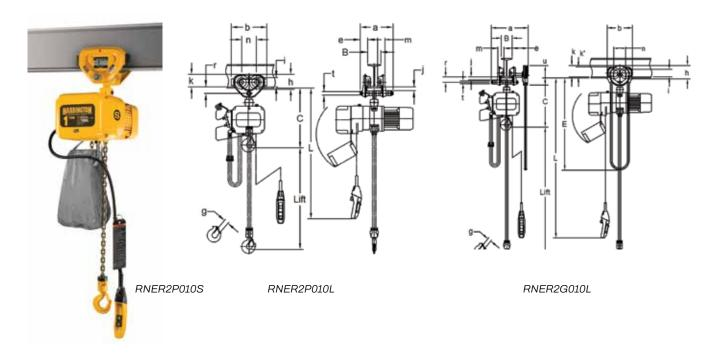
						ifting Mot Phase 60		Flange	e Width		Load Chain		
		Std.	Pendant Drop	Lifting			Current nps)	Adjusta	ability B n)	*Minimum Allow. Radius	Diameter (mm) X	**Net	**Weight for Additional One Foot
Cap. (Tons)	Product Code	Lift (ft)	L (ft)	Speed (ft/min)	Output (Hp)	@208- 230V	@460V	Standard	Optional	for Curve (in)	Chain Fall Lines	Weight (lbs)	of Lift (lbs)
1	RNER2P(G)010L			14 1.2 28 2.4		4.8	2.5	2.28 – 5.00	5.01-8.00 OR	51.2	7.7 x 1	121 (130)	0.89 (1.6)
1	RNER2P(G)010S		28	28	2.4	8.6	4.2	2.28 - 5.00	8.01-12.00		7.7 x 1	137 (146)	0.89 (1.6)
11/2	RNER2P(G)015S			28 2 18 2		8.6	4.2			59.1	10.2 x 1	187 (196)	1.6 (2.2)
2	RNER2P(G)020L	10		14	2.4	8.6	4.2			59.1	10.2 x 1	190 (198)	1.6 (2.2)
2	RNER2P(G)020S	10		28				3.23-6.02	6.03-12.00		10.2 x 1	231 (240)	1.6 (2.2)
21/2	RNER2P(G)025S	-	22	, ,	10 /	7.0			00.0	11.2 x 1	280 (289)	1.6 (2.5)	
3	RNER2P(G)030C		9.2	17	4.7 16.4 7.9			66.9	10.2 x 2	284 (293)	3.2 (3.8)		
5	RNER2P(G)050L		9.2	11				3.94 – 7.02	7.03 – 12.00	90.6	11.2 x 2	399 (415)	3.8 (4.4)

^{*}Minimum Flange Width for curved beam: 1 Ton Push/Geared = 2.87 in. 3 Ton Push/Geared = 3.50 in.

 $[\]hbox{\it **Figures in parentheses are specifications for geared trolley}.$



RNER2 (CII/D2) Hazardous Location Electric Chain Hoists with Push or Geared Trolleys



SINC	GLE SPEED H	OIST WI	TH PU	SH TR	OLLEY	— DII	MENSI	ONS						
Cap. (Tons)	Product Code	Headroom C (in)	a (in)	b (in)	e (in)	g (in)	h (in)	i (in)	j (in)	k (in)	m (in)	n (in)	r (in)	t (in)
1	RNER2P010L	18.5	9.8	10.7	2.2	1.2	4.2	2.80	1.1	3.7	2.2	4.4	2.0	0.98
1	RNER2P010S	18.5	9.8	10.7	2.2	1.2	4.2	2.80	1.1	3.7	2.2	4.4	2.0	0.98
11/2	RNER2P015S	22.4	11.8	12.4	2.7	1.3	5.0	3.35	1.4	4.4	2.8	5.2	2.4	1.26
2	RNER2P020L	25.0	11.8	12.4	2.7	1.5	5.0	3.35	1.4	4.4	2.8	5.2	2.4	1.26
2	RNER2P020S	25.6	11.8	12.4	2.7	1.5	5.0	3.35	1.4	4.4	2.8	5.2	2.4	1.26
2 1/2	RNER2P025S	26.8	12.6	14.7	3.1	1.5	5.8	3.94	1.4	5.3	3.1	6.0	2.7	1.42
3	RNER2P030C	32.7	12.6	14.7	3.1	1.7	5.8	3.94	1.4	5.3	3.1	6.0	2.7	1.42
5	RNER2P050L	33.1	11.7	17.7	2.1	1.9	6.7	4.65	1.8	5.6	3.2	7.0	3.4	2.13

SIN	GLE SPEED H	OIST WI	TH G	EARE	D TR	OLLI	EY —	DIME	ENSI	ONS							
Cap. (Tons)	Product Code	Headroom C (in)	E (ft)	a (in)	b (in)	e (in)	g (in)	h (in)	i (in)	j (in)	k (in)	k' (in)	m (in)	n (in)	r (in)	t (in)	u (in)
1	RNER2G010L	18.5	10.5	13.6	9.3	6.0	1.2	4.2	2.80	1.1	3.7	4.2	2.2	4.4	1.9	0.98	7.2
1	RNER2G010S	18.5	10.5	13.6	9.3	6.0	1.2	4.2	2.80	1.1	3.7	4.2	2.2	4.4	1.9	0.98	7.2
11/2	RNER2G015S	22.4	10.5	15.2	11.0	6.1	1.3	5.0	3.35	1.4	4.4	4.3	2.8	5.2	2.4	1.26	7.2
2	RNER2G020L	25.0	10.5	15.2	11.0	6.1	1.5	5.0	3.35	1.4	4.4	4.3	2.8	5.2	2.4	1.26	7.2
2	RNER2G020S	25.6	10.5	15.2	11.0	6.1	1.5	5.0	3.35	1.4	4.4	4.3	2.8	5.2	2.4	1.26	7.2
2 1/2	RNER2G025S	26.8	11.0	15.7	12.8	6.2	1.5	5.8	3.94	1.4	5.3	4.5	3.1	6.0	2.7	1.42	7.2
3	RNER2G030C	32.7	11.0	15.7	12.8	6.2	1.7	5.8	3.94	1.4	5.3	4.5	3.1	6.0	2.7	1.42	7.2
5	RNER2G050L	33.1	11.5	15.8	15.7	6.2	1.9	6.7	4.65	1.8	5.6	5.1	3.2	7.0	3.4	2.13	7.2

RNER2B (CI/D1 and CII/D1) and RNER2D (CI/D2) Hazardous Location Hoists



RNER2B020LD

Our RNER2B/RNER2D series three phase hazardous location electric chain hoists are designed for use in locations where fire or explosion hazards may exist due to flammable gases/vapors/liquids or combustible dust.

RNER2B

Hazardous Specifications (Hazloc)

Hazardous area*

Class I, II / Division 1

Protected Gas Group*

C (Ethylene) D (Propane)

Protected Dust Group*

F (Coal) G (Grain)

Temperature Class

T4 (135°C)

Potted Cable Glands

For applicable hazardous locations 3/4" NPT inlet

RNER2D

Hazardous Specifications (Hazloc)

Hazardous area*

Class I / Division 2

Protected Gas Group*

B (Hydrogen) C (Ethylene) D (Propane)

Temperature Class

T4 (135°C)

Cable Glands

For applicable hazardous locations 3/4" NPT inlet

Features and Benefits

UL® Listed**

Certified and listed to applicable UL and CSA standards. Marked cULus

Long Life Friction Clutch

Protects hoist from damage and prevents overwinding.

"The Guardian": Smart Brake Technology

A current driven electromagnetic brake does not release unless the motor is energized. **10 year hoist brake warranty.**

Upper/Lower Limit Switch

Overwinding/overlifting device - Standard

Engineered Enclosures

Designed for specific hazardous locations.

Lightweight and Compact Black Carbon Pendant

With intrinsically safe barrier relay protection.
Standard Emergency Stop

Standard Hoist Specifications

Capacity Range

 $1\,\mathsf{Ton}-5\,\mathsf{Ton}$

Voltages

208-230V-3-60 380-3-50/440-460V-3-60 575-3-60

Control

Dual Speed Contactor

Control Voltage

DC12V

Classification

ASME H4 ISO M5 or M4 FEM 2m or 1Am

Ratings

Hoist – IP54 Pendant – IP65

Standard Lift

10' (longer lifts available)

Power Supply

Not included

Power Supply Cable Gland

Not included

Mounting

Hook; geared, motorized trolley

Chain Containers

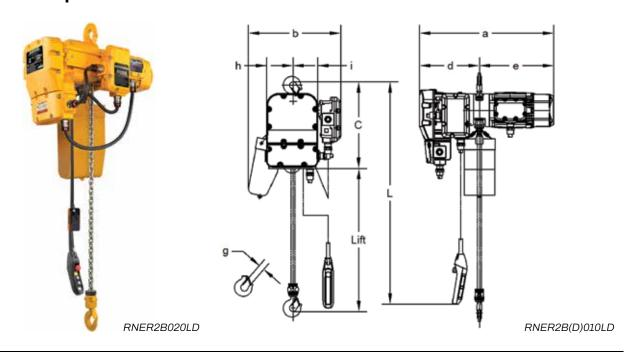
Standard - Steel

^{*} Refer to page 16 for Class, Division, and Group details.

^{**} Refer to page 14 for all Hazardous Location Conformance information.



RNER2B (CI/D1 and CII/D1) and RNER2D (CI/D2) Hazardous Location Hoists with Hook Suspension



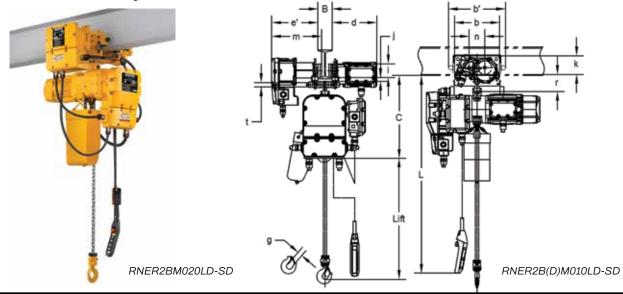
DUAL SPEED — SPECIFICATIONS

								ng Motor* Phase					
					ing			Rated Cu (amp			Load Chain Diameter (mm)		Weight for Additional
0	Does does t	Std.	Pendant		eed nin)	0		60Hz		50Hz	x	Net	One Foot
Cap. (Tons)	Product Code	Lift (ft)	Drop (ft)	60Hz	50Hz	Output (Hp)	@208-230V	@460V	@575V	@380V	Chain Fall Lines	Weight (lbs)	of Lift (lbs)
1	RNER2B(D)010LD			13.8/3.6	11.5/3.0						7.7 x 1	236	0.89
1	RNER2B(D)010SD			28.0/6.6	23.6/5.6						7.7 x 1	236	0.89
11/2	RNER2B(D)015SD			18.4/4.3	15.7/3.6	2.4/0.6	10.2/5	5.4/3.4	3.9/2.4	5.3/3.1	10.2 x 1	289	1.6
2	RNER2B(D)020CD		8.2	6.6/2.0	5.5/1.6						7.7 x 2	245	1.8
2	RNER2B(D)020LD	10		13.8/3.4	12.1/3.0						10.2 x 1	289	1.6
2	RNER2B(D)020SD			26.2/5.9	22.0/4.9						10.2 x 1	327	1.6
2 1/2	RNER2B(D)025SD			21.7/5.3	18.1/4.3	1.7/1.0	10.7/0.1	0.011.0	0.440.0	0.044.0	11.2 x 1	344	1.9
3	RNER2B(D)030CD		0.0	16.4/4.0	13.8/3.5	4.7/1.2	18.7/8.1	8.3/4.9	6.4/3.6	8.3/4.8	10.2 x 2	375	3.2
5	RNER2B(D)050LD]	9.2	10.8/2.5	9.2/2.2						11.2 x 2	417	3.8

 $*Although 208/230, 380, 460 \& 575 \ Volts \ are shown, voltage \ can \textbf{NOT} \ be \ changed, \ due \ to \ electrical \ components \ being \ voltage \ specific.$

DUA	AL SPEED — D	IMENSION	IS						
Cap. (Tons)	Product Code	Headroom C (in)	a (in)	b (in)	d (in)	e (in)	g (in)	h (in)	i (in)
1	RNER2B(D)010LD	16.9	31.1	21.4	13.9	17.2	1.2	6.1	11.1
1	RNER2B(D)010SD	16.9	31.1	21.4	13.9	17.2	1.2	6.1	11.1
11/2	RNER2B(D)015SD	20.1	33.1	23.1	15.4	17.6	1.3	6.7	11.1
2	RNER2B(D)020CD	27.5	31.1	21.8	13.9	17.2	1.5	7.8	11.1
2	RNER2B(D)020LD	22.6	33.1	23.1	15.4	17.6	1.5	6.7	11.1
2	RNER2B(D)020SD	23.2	36.3	23.1	17.0	19.3	1.5	6.7	11.1
2 1/2	RNER2B(D)025SD	24.6	35.9	21.5	16.6	19.4	1.5	6.9	10.9
3	RNER2B(D)030CD	32.9	36.3	26.2	17.0	19.3	1.7	8.9	8.9
5	RNER2B(D)050LD	35.8	35.9	22.7	16.6	19.4	1.9	9.2	8.7

RNER2B (CI/D1 and CII/D1) and RNER2D (CI/D2) Hazardous Location Hoists with Motorized Trolleys



DUAL SPEED HOIST WITH DUAL SPEED TROLLEY — SPECIFICATIONS

										ting Mot 3 Phase					ersing M 3 Phase								
				1	ing eed		ersing eed				Current ips)					Current ips)			e Width tability		Load Chain		Weight
			Push		nin)		min)			60Hz		50Hz			60Hz		50Hz		n)	Min. Allow.	Diameter (mm)		for Add.
Cap. (Tons)	Product Code	Std. Lift (ft)	Button Cord L (ft)	60Hz	50Hz	60Hz	50Hz	Output (Hp)	@ 208- 230V	@ 460V	@ 575V	@ 380V	Output (Hp)	@ 208- 230V	@ 460V	@ 575V	@ 380V	Standard	Optional	Radius for Curve (in)	x Chain Fall Lines	Net Weight (lbs)	One Foot of Lift (lbs)
1	RNER2B(D)M010LD-SD			13.8/3.6	11.5/3.0													2.28-5.00	5.01-6.02 OR	31.5**	7.7x1	386	0.89
1	RNER2B(D)M010SD-SD			28.0/6.6	23.6/5.6													2.20-5.00	6.03-12.00		7.7x1	386	0.89
11/2	RNER2B(D)M015SD-SD			18.4/4.3	15.7/3.6			2.4 /0.6	10.2 /5	5.4 /3.4	3.9 /2.4	5.3									10.2x1	459	1.6
2	RNER2B(D)M020CD-SD		8.2	6.6/2.0	5.5/1.6															31.5***	7.7x2	400	1.8
2	RNER2B(D)M020LD-SD	10		13.8/3.4	12.1/3.0	80	65.6						0.79	2.9	1.9	1.3	2.4	3.23-6.02	6.03-7.02 OR	31.3	10.2x1	459	1.6
2	RNER2B(D)M020SD-SD			26.2/5.9	22.0/4.9	/20	/16.4						/0.2	/3.0	/2.2	/1.1	/2.7	3.23-0.02	7.03-12.00		10.2x1	497	1.6
2 1/2	RNER2B(D)M025SD-SD			21.7/5.3	18.1/4.3				40.7											39.4	11.2x1	538	1.9
3	RNER2B(D)M030CD-SD			16.4/4.0	13.8/3.5			4.7 /1.2	18.7 /8.1	8.3 /4.9	6.4 /3.6	8.3 /4.8								35.4	10.2x2	569	3.2
5	RNER2B(D)M050LD-SD		9.2	10.8/2.5	9.2/2.2													3.94-7.01	7.02-7.60 OR 7.61-12.00	70.9	11.2x2	585	3.8

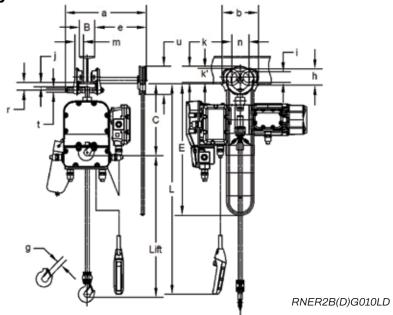
^{*}Although 208/230, 380, 460 & 575 Volts are shown, voltage can **NOT** be changed, due to electrical components being voltage specific.
**Flange widths smaller than 4 inches will have a minimum radius of 137.8 inches.
***Flange widths smaller than 5 inches will have a minimum radius of 39.4 inches.

DUAL SPEED HOIST WITH DUAL SPEED TROLLEY — DIMENSIONS

Cap. (Tons)	Product Code	Headroom C (in)	b (in)	b' (in)	d (in)	e' (in)	g (in)	i (in)	j (in)	k (in)	m (in)	n (in)	r (in)	t (in)
1	RNER2B(D)M010LD-SD	18.7	12.4	15.6	12.2	12.7	1.2	3.74	1.0	5.1	13.7	4.3	4.7	1.22
1	RNER2B(D)M010SD-SD	18.7	12.4	15.6	12.2	12.7	1.2	3.74	1.0	5.1	13.7	4.3	4.7	1.22
11/2	RNER2B(D)M015SD-SD	22.4	12.8	16.4	12.4	12.9	1.3	4.33	1.2	4.9	13.9	4.6	5.4	1.42
2	RNER2B(D)M020CD-SD	27.0	12.8	16.4	12.4	12.9	1.5	4.33	1.2	4.9	13.9	4.6	5.4	1.42
2	RNER2B(D)M020LD-SD	25.0	12.8	16.4	12.4	12.9	1.5	4.33	1.2	4.9	13.9	4.6	5.4	1.42
2	RNER2B(D)M020SD-SD	25.6	12.8	16.4	12.4	12.9	1.5	4.33	1.2	4.9	13.9	4.6	5.4	1.42
21/2	RNER2B(D)M025SD-SD	26.8	13.4	17.4	12.4	12.9	1.5	4.92	1.3	5.2	14.1	5.2	6.0	1.69
3	RNER2B(D)M030CD-SD	32.7	13.4	17.4	12.4	14.5	1.7	4.92	1.3	5.2	15.7	5.2	6.0	1.69
5	RNER2B(D)M050LD-SD	35.2	15.7	19.8	12.7	14.8	1.9	5.51	1.8	5.7	16.4	5.9	6.7	2.13



RNER2B (CI/D1 and CII/D1) and RNER2D (CI/D2) Hazardous Location Hoists with Geared Trolley



DUAL SPEED HOIST WITH DUAL SPEED TROLLEY — SPECIFICATIONS

						Lifting Motor 3 Phase*										
				Lifting Speed (ft/min)			Rated Current (amps)				Flange Width - Adjustability B (in)		**Minimum	Load Chain Diameter		Weight for Additional One
			Pendant				60Hz 50Hz			Allow. Radius			(mm) x			
Cap. (Tons)	Product Code	Std. Lift (ft)	: L L	60Hz	50Hz	Output (Hp)	@208- 230V	@460V	@575V	@380V	Standard	Optional	for Curve (in)	Chain Fall Lines	Net Weight (lbs)	Foot of Lift (lbs)
1	RNER2B(D)G010LD			13.8/3.6	11.5/3.0	75.6 3.6 2.4/0.6 1.6	4/0.6 10.2/5	.2/5 5.4/3.4	3.9/2.4	5.3/3.1		5.01-8.00 OR	R 51.2 12.00 59.1	7.7 x 1	265	1.6
1	RNER2B(D)G010SD			28.0/6.6	23.6/5.6							8.01-12.00		7.7 x 1	265	1.6
11/2	RNER2B(D)G015SD		8.2	18.4/4.3	15.7/3.6									10.2 x 1	328	2.2
2	RNER2B(D)G020CD			6.6/2.0	5.5/1.6									7.7 x 2	287	2.4
2	RNER2B(D)G020LD	10		13.8/3.4	12.1/3.0							6 02 10 00		10.2 x 1	331	2.2
2	RNER2B(D)G020SD			26.2/5.9	.2/5.9 22.0/4.9					3.23-6.02	6.03-12.00		10.2 x 1	538	2.2	
21/2	RNER2B(D)G025SD			21.7/5.3	18.1/4.3	4.7/1.2	18.7/8.1	8.1 8.3/4.9	0 4/0 0	0.044.0			00.0	11.2 x 1	408	2.5
3	RNER2B(D)G030CD		9.2	16.4/4.0	13.8/3.5				0.4/3.6	8.3/4.8			66.9	10.2 x 2	437	3.8
5	RNER2B(D)G050LD		9.2	10.8/2.5	9.2/2.2						3.94-7.02	7.03-12.00	90.6	11.2 x 2	542	4.4

^{*}Although 208/230, 380, 460 & 575 Volts are shown, voltage can **NOT** be changed, due to electrical components being voltage specific.

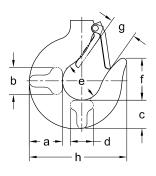
**Minimum Flange Width for curved beam: 1 Ton Geared = 2.87 in.
3 Ton Geared = 3.50 in.

DUA	DUAL SPEED HOIST WITH GEARED TROLLEY — DIMENSIONS																
Cap. (Tons)	Product Code	Headroom C (in)	E (ft)	a (in)	b (in)	e (in)	g (in)	h (in)	i (in)	j (in)	k (in)	k' (in)	m (in)	n (in)	r (in)	t (in)	u (in)
1	RNER2B(D)G010LD	18.5	10.5	20.9	9.3	13.3	1.2	4.2	2.80	1.1	3.7	4.2	2.2	4.4	1.9	0.98	7.2
1	RNER2B(D)G010SD	18.5	10.5	20.9	9.3	13.3	1.2	4.2	2.80	1.1	3.7	4.2	2.2	4.4	1.9	0.98	7.2
11/2	RNER2B(D)G015SD	22.4	10.5	24.8	11.0	15.7	1.3	5.0	3.35	1.4	4.4	4.3	2.8	5.2	2.4	1.26	7.2
2	RNER2B(D)G020CD	27.0	10.5	24.8	11.0	15.7	1.5	5.0	3.35	1.4	4.4	4.3	2.8	5.2	2.4	1.26	7.2
2	RNER2B(D)G020LD	25.0	10.5	24.8	11.0	15.7	1.5	5.0	3.35	1.4	4.4	4.3	2.8	5.2	2.4	1.26	7.2
2	RNER2B(D)G020SD	25.6	10.5	24.8	11.0	15.7	1.5	5.0	3.35	1.4	4.4	4.3	2.8	5.2	2.4	1.26	7.2
2 1/2	RNER2B(D)G025SD	26.8	11.0	25.4	12.8	15.9	1.5	5.8	3.94	1.4	5.3	4.5	3.1	6.0	2.7	1.42	7.2
3	RNER2B(D)G030CD	32.7	11.0	25.4	12.8	15.9	1.7	5.8	3.94	1.4	5.3	4.5	3.1	6.0	2.7	1.42	7.2
5	RNER2B(D)G050LD	35.4	11.5	24.8	15.7	15.2	1.9	6.7	4.65	1.8	5.6	5.1	3.2	7.0	3.4	2.13	7.2

13

Options and Technical Data

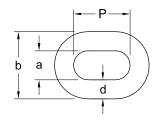
RNER2 HOOK—DIMENSIONS												
Product Code	Hook**	a (in)	b (in)	c (in)	d (in)	e (in)	f (in)	g (in)	h (in)			
RNER2(B/D)010L, 010S	т₽в	1.5	0.9	1.2	0.9	1.7	1.8	1.2	4.3			
RNER2(B/D)020C*	т₽в	1.9	1.1	1.6	1.1	2.0	2.2	1.5	5.4			
DNEDO/D/D\01EC	Т	2.0	1.3	1.7	1.3	2.1	2.2	1.5	5.7			
RNER2(B/D)015S	В	1.7	1.1	1.5	1.1	1.9	2.0	1.3	4.9			
RNER2(B/D)020L, 020S	т₽в	2.0	1.3	1.7	1.3	2.1	2.2	1.5	5.7			
DNEDO/D/D\00EC	Т	2.0	1.3	1.7	1.3	2.4	2.4	1.7	6.1			
RNER2(B/D)025S	В	2.0	1.3	1.7	1.3	2.1	2.2	1.5	5.7			
RNER2(B/D)030C	т₽в	2.2	1.4	1.9	1.4	2.4	2.5	1.7	6.3			
RNER2(B/D)050L	т₽В	2.6	1.7	2.2	1.7	2.5	2.9	1.9	7.4			



Hook Dimensions

RNER2 CHAIN—DIMENSIONS

Cap.	Product	d	a	b	Р
(Tons)	Code	(in)	(in)	(in)	(in)
1	RNER2(B/D)010L(D)	0.30	0.46	1.06	0.84
1	RNER2(B/D)010S(D)	0.30	0.46	1.06	0.84
11/2	RNER2(B/D)015S(D)	0.40	0.60	1.41	1.12
2	RNER2(B/D)020C(D)	0.30	0.46	1.06	0.84
2	RNER2(B/D)020L(D)	0.40	0.60	1.41	1.12
2	RNER2(B/D)020S(D)	0.40	0.60	1.41	1.12
21/2	RNER2(B/D)025S(D)	0.44	0.65	1.54	1.23
3	RNER2(B/D)030C(D)	0.40	0.60	1.41	1.12
5	RNER2(B/D)050L(D)	0.44	0.65	1.54	1.23



Chain Dimensions

^{*020}C is only applicable for RNER2B and RNER2D models.

^{**}T = top hook, B = bottom hook



Conformance

Ordinary Conformance

Harrington's RNER2, RNER2B, and RNER2D hoists and trolley hoists are produced to comply with:

- UL 1340, "Standard for Hoist" (hoists in standard configurations, including certain options)
- NFPA 70 "National Electric Code"
- ASME B30.10, "Hooks"
- ASME B30.16, "Safety Standard Overhead Hoists (Underhung)"
- ASME HST-1, "Performance Standard for Electric Chain Hoists"

Harrington's RNER2B, and RNER2D hoists and trolley hoists are produced to comply with:

C22.2 No.33-M1984. "Construction and Test of Electrical Cranes and Hoists"

Harrington's manual and electric-powered trolleys are produced to comply with the trolley-related requirements of:

- ASME B30.11, "Safety Standard Monorails and Underhung Cranes"
- ASME B30.17, "Safety Standard Overhead and Gantry Canes (Top Running Bridge, Single Girder, Underhung Hoist)
- OSHA Section 1910.179 of Title 29,"Occupational Safety and Health Regulations-Overhead and Gantry Cranes"

Hazardous Location Conformance

RNER2 in standard configurations are certified by UL for use in Class II, Division II hazardous locations as defined by NEC per the following standards:

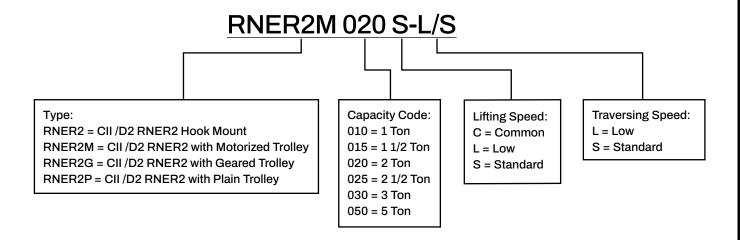
- UL1836 "Outline of investigation for electric motors and generators for use in Class I, Division 2, Class I, Zone 2, Class II, Division 2 and Zone 22 Hazardous (Classified) Locations"
- UL 2011, "Outline of Investigation for Machinery"
- UL121201, Nonincendive Electrical Equipment for Use in Class I and II, Division 2 and Class III, Divisions 1 and 2 Hazardous (classified Locations)

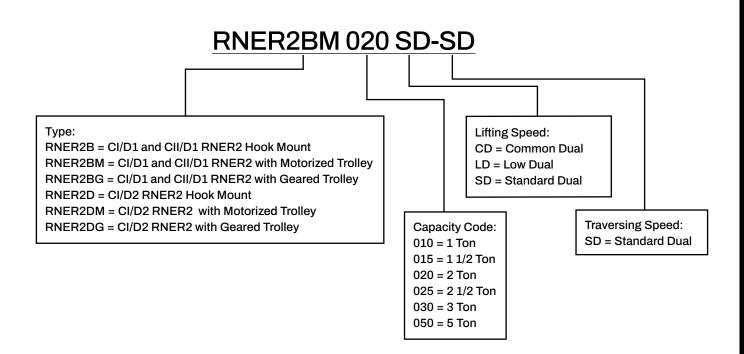
RNER2D in standard configurations are certified by UL for use in Class I, Division II hazardous locations (as defined by NEC) and

RNER2B in standard configurations are certified by UL for use in Class I/Division I, Class I/Division II, and Class II/Division I hazardous locations (as defined by NEC) per the following standards:

- UL 674, "Electric Motors and Generators for Use in Hazardous (Classified) Locations"
- UL 1836 "Outline of investigation for electric motors and generators for use in Class I, Division 2, Class I, Zone 2, Class II, Division 2 and Zone 22 Hazardous (Classified) Locations"
- LTR E-013-2005, Motors and Generators for Use in Class I, Division 2, and Class II, Division 2 Hazardous Locations"
- UL 2011, "Outline of Investigation for Machinery"
- UL 1203, "Explosion-Proof and Dust-Ignition-Proof Electrical Equipment for Use in Hazardous (Classified) Locations"
- UL 121201 and CSA C22.2 No. 213-17, "Nonincendive Electrical Equipment for Use in Class I and II, Division 2 and Class III, Divisions 1 and 2 Hazardous (Classified) Locations"
- UL 698A, "Industrial Control Panels Relating to Hazardous (Classified Locations"
- UL 913, "Intrinsically Safe Apparatus and Associated Apparatus for use in Class I, II, III, Division 1, Hazardous (Classified) Locations"
- CSA C22.2 No. 25, "Enclosures for Use in Class II Groups E, F, and G Hazardous Locations"
- CSA C22.2 No. 30, "Explosion-proof equipment"
- CSA C22.2 NO. 157-92, "Intrinsically Safe and Non-Incendive Equipment for use in Hazardous Locations"
- CAN/CSA C22.2 No. 145, "Motors and Generators for Use in Hazardous Locations"

Product Codes







Hazardous Location Use

RNER2B HAZARDOUS LOCATION USE GAS AND DUST

GAS: Class I Division 1

Group C (example: Ethylene) and Group D (example: Propane)

GAS: Class I Division 2

Group B (example: Hydrogen), Group C (example: Ethylene) and Group D (example: Propane)

DUST: Class II Division 1

Group F (example: Coal dust), Group G (example: Grain dust)

DUST: Class II Division 2

Group F (example: Coal dust), Group G (example: Grain dust)

** WARNING: RNER2B not to be used in a hazardous location where GAS Class I Division 2
Group B (example: Hydrogen) is combined with DUST Class II Division 1 or DUST Class II Division 2.**

RNER2D HAZARDOUS LOCATION USE GAS ONLY

GAS: Class I Division 2

Group B (example: Hydrogen), Group C (example: Ethylene) and Group D (example: Propane)

RNER2 HAZARDOUS LOCATION USE DUST ONLY

DUST: Class II Division 2

Group F (example: Coal dust) and Group G (example: Grain dust)

WARNING: Always consult a Qualified Person regarding hazardous locations and selection of equipment suitable for your specific application.


Notes

17



Complete Product Offering

Over the years Harrington has continued to respond to the needs of our customers by further expanding our product offerings. In addition to the many models described in this catalog, our full series of product catalogs, as shown below, will provide you with all of the information you will need to answer questions, specify a product and place an order. For catalog copies or answers to specific product questions, please contact our Customer Service Department by calling 800-233-3010 or e-mail customerservice@harringtonhoists.com



Manual Hoist Products Catalog

Refer to this Harrington catalog for detailed information on the following:

- Lever hoists
- · Hand chain hoists
- · Hoist and trolley combinations
- · Low headroom trolley hoists
- Push and geared trolleys
- Hoist load testers



Electric Chain Hoists Catalog

Refer to this Harrington catalog for detailed information on the following:

- Three phase electric hoists and trolleys
- · Single phase electric hoists and trolleys
- Ergonomic electric hoists



Air Powered Hoists Catalog

Refer to this Harrington catalog for detailed information on the following:

- Compact Mini-Cat with pendant, cord and manipulator controls
- · Air hoists with pendant and cord controls
- Air trolleys



Crane Components Catalog

Refer to this Harrington catalog for detailed information on the following:

- End trucks-top running-motorized, geared and push
- End trucks-underhung-motorized, geared and push
- Double girder MAX-E-Lift end trucks
- Convertible push end trucks
- · Beam accessory kits



Complete Cranes Catalog

Refer to this Harrington catalog for detailed information on the following:

- Heavy-duty Class C single girder top running and underhung cranes
- · Heavy-duty Class C double girder top running and underhung cranes
- Medium-duty top running and underhung push cranes
- Crane control panels



Below-The-Hook and Material Handling Equipment

Refer to this Harrington catalog for detailed information on the following:

- · Lifting beams and spreader beams
- Roll lifters, coil lifters and tongs
- · Sheet lifters and pallet lifters
- Fork truck accessories
- · Material stands and material baskets

Warranty

Buyer must notify HHI in writing within sixty (60) days of discovery of any alleged defect, if within the applicable warranty period.

All products sold by HHI are warranted to be free from defects in material and workmanship from date of shipment by HHI for the following periods:

1 year – Electric and Air Powered Hoists (excluding (N)ER2 Hoists and EQ/SEQ Hoists), Powered Trolleys, Powered Tiger Track Jibs and Gantries, Crane Components, Below the Hook Devices, Spare/Replacement Parts

2 years - Manual Hoists & Trolleys, Beam Clamps

3 years - (N)ER2 Hoists, EQ/SEQ Hoists, (T)EM/(T)SEM hoists, and RY Hoists

5 years - Manual Tiger Track Jibs and Gantries, Hoist Motor Brakes for EQ/SEQ, (T)EM/(T)SEM, and RY

10 years – (N)ER2 Brake, TNER Hoist Motor Brake, Tiger Track Workstation Cranes, and Monorails

The product must be used in accordance with manufacturer's recommendations and must not have been subject to abuse, lack of maintenance, misuse, negligence, or unauthorized repairs or alterations.

Should any defect in material or workmanship occur during the above time period in any product, as determined by HHI's inspection of the product, HHI agrees, at its discretion, either to replace (not including installation) or repair the part or product free of charge. For customers in the U.S., delivery shall be made F.O.B. HHI's place of business. For international customers, delivery shall be made FCA HHI place of business, United States of America (Incoterms 2010).

No warranty claim will be honored without a valid proof of purchase. Customer must obtain a Return Goods Authorization as directed by HHI or its published repair center prior to shipping product for warranty evaluation. An explanation of the complaint must accompany the product. Product must be returned freight prepaid. Upon repair, the product will be covered for the remainder of the original warranty period. Replacement parts installed after the original warranty period will only be eligible for replacement (not including installation) for a period of one year from the installation date. If it is determined there is no defect, or that the defect resulted from causes not within the scope of HHI's warranty, the customer will be responsible for the costs of returning the product.

HHI DISCLAIMS ANY AND ALL OTHER WARRANTIES OF ANY KIND, EXPRESSED OR IMPLIED, AS TO THE PRODUCT'S MERCHANTABILITY OR FITNESS FOR A PARTICULAR PURPOSE. HHI WILL NOT BE LIABLE FOR DEATH, INJURIES TO PERSONS OR PROPERTY OR FOR INCIDENTAL, CONTINGENT, SPECIAL OR CONSEQUENTIAL DAMAGES, LOSS OR EXPENSE ARISING IN CONNECTION WITH THE USE OR MISUSE OF THE PRODUCTS, REGARDLESS OF WHETHER THE DAMAGE, LOSS OR EXPENSE RESULTS FROM ANY ACT OR FAILURE TO ACT BY HHI, WHETHER NEGLIGENT OR WILLFUL, OR FROM ANY OTHER CAUSE.



www.kitocrosby.com/harrington www.harringtonhoists.com 800-233-3010 / 717-665-2000

